



Chicago International Breast Course The Westin Chicago River North November 1-3, 2019





ACR Leadership

Geralding JcGinty, MD,

- Chair, Board of
- Chancellors
 Howard B. Fleishon, MD,
 MMM, FACR
- Vice Chair, Board of Chancellors
- Debra L. Monticciolo, MD, FACR
- President, Board of Chancellors

Ochsner

- William T. Thorwarth, Jr., MD, FACR
- Chief Executive Officer
- Richard Duszak, Jr., MD, FACR
 - Council Speaker
- Amy L. Kotsenas, MD, FACR
 - Council Vice Speaker



H' cory fthe LoR Commission for Breast Imaging

- 1924 nnual M eting of the Radiological Society of North A. Pr. 2 (Kansas City, MO):
- 1973: Results of the HIP study prompted National Cancer Institute & American Cancer Society to initiate the Breast Cancer Detection Demonstration Project screening study.
- 1970's: Breast cancer diagnosis of Betty Ford & Happy Rockefeller heightened public awareness of value of mammography.

Ochsner

History of the ACR Commission for Breast Imaging

- Evolved from the ACR Task Force on Breast Cancer, which coordinated multiple ACR Committees:
 - Committee on Breast Cancer
 - Committee on Breast Imaging
 - Committee on Mammography Equipment
 - Committee on Mammography Accreditation of the Commission on Radiologic Practice
 - ACR/American Cancer Society Joint Committee on Mammography

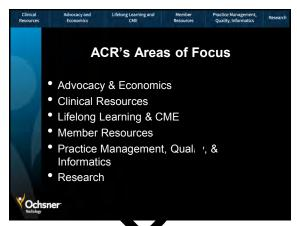


Goals of the ACR Commission for Breast Imaging

- Maintain access to the life saving benefits of screening mammography
- Provide scientific response on breast imaging issues to medical & lay media
- Expand breast imaging resources on ACR website
- Update Appropriateness Criteria & Practice Parameters
- Provide talking points for legislation related to breast imaging
- Maintain Mammography Saves Lives campaign
- Expand BICOE with Commission on Quality & Safety
- · Work closely with the Society of Breast Imaging

Ochsner

Chicago International Breast Course The Westin Chicago River North November 1-3, 2019





Manimography Quality Standards Act (MQSA)

- 190′ Medicare coverage for screening mammograms approved
 - To be reimbursed by Medicare, facilities must register with Health Care Financing Administration
 - Quality standards similar to ACR's Mammography Accreditation Program
- MQSA passed in 1992
 - The Law: MQSA
 - The Regulator: FDA
 - The Inspector: the States
 - The Accrediting Body: ACR & States (IA, IL, SC, TX)

Ochsner[®]

MQSA

- In c 'ar to lega' operate in the US, all mamn arapt racilities must:
 - Meet n. .um quality standards for personnel, equipment, & recordkeeping
 - Be certified by U.S. FDA or an FDA approved state certifying body
- Final regulations for implementation of MQSA published 10/28/97
- Final rule also required systems for results communication & transfer of original mammograms to other facilities

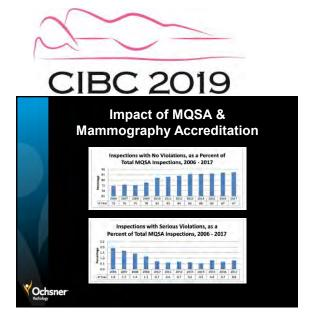
Ochsner



ACR's Mammography Accreditation Program

- 1987: Voluntary Mammography Accreditation Program (MAP) begins
- 1994: Mammography Accreditation mandatory under MQSA
- 1996: Stereotactic Breast Biopsy
- 1998: Breast US
- 2010: Breast MRI
- 2018: DBT





Chicago International Breast Course The Westin Chicago River North November 1-3, 2019



Ongoing Advocacy

Ear' Onset Breast Cancer Evidence Review

ACOG/WPSI Recommendations for Well Woman

FDA Breast Implant Advisory Committee - Dr.

onference (ACOG) - Dr. Smetherman

Care - Drs. Monticciolo & Sickles

Destounis

Ochsner




Economics

• ACR "T & Rl' Feams have we ad maintain value for b. ast Imaging Procedures CPT codes

optimization for Medicare Advantage plans Future challenges: Value based reimbursement? - Screening bundles? - Medicare for All?

HEDIS score







Breast Cancer Screening

Breast Cancer Screening for Average-Risk Women: Recommendations From the ACR Commission on Breast Imaging

Debra L. Monticciolo, MD*, Mary S. Newell, MD*, R. Edward Hendrick, PhD*, Mark A. Helwir, MD*, Linda Moy, MD*, Barbara Monsea, MD*, Daniel B. Kopans, MD*, Peter R. Elty, MD*, Edward A. Sickles, MD*

Breast Cancer Screening in Women at Higher-Than-Average Risk: Recommendations From the ACR



Debra L. Manticciolo, MD', Mary S. Newell, MD', Linda Moy, MD', Bethany Niell, MD, PbD', Barbara Monsee, MD', Edward A. Sickles, MD'

Ochsner

Chicago International Breast Course The Westin Chicago River North November 1-3, 2019

Future

- Conflicting guidelines (USPSTF, American Cancer Society) add to the confusion for patients and referring providers
- Need to combat misinformation for other specialists and patients
- Feedback from radiologists: Need easily accessible educational materials that explain the research behind ACR's recommendation c yearly screening mammography beginning at age .).

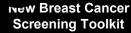




Breast Cancer Screening Toolkit

- · Developed by Screening Leaders Group
- · Downloadable materials:
 - Can customize with your brand
 - Share with your referring clinicians and advise them of CME opportunity
 - Place patient materials on your website and in your $\boldsymbol{\nu}$
 - Print and include materials in correspondence w patients and referring providers






- CMF ./Jodule: "Talking to Patients About Breast Cancer Screening
- Clinician Education Videos:
 - Screening Benefit: Randomized Controlled Trials vs Observational Trials
 - U.S. Data Shows Breast Cancer Deaths Reduction with Mammography
 - Breast Cancer Screening in Underserved Communities
 - Breast Cancer Screening Risk Explained
 Breast Cancer Screening 101



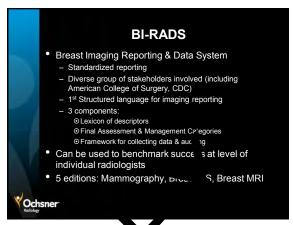




BI-RADS Lexicon & Atlas

5th Edition

Chicago International Breast Course The Westin Chicago River North November 1-3, 2019



Future


Insriation for TI-RADS, LI-RADS, PI-RADS, RI-

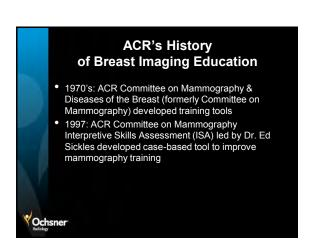
New proposal: Include method of detection in BI-RADS, perhaps with biopsy recommendation. Hope to facilitate collection of this data for registries

SEER

and potentially SEER database.

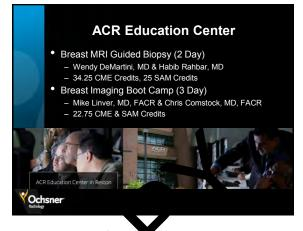
NADS







Chicago International Breast Course The Westin Chicago River North November 1-3, 2019





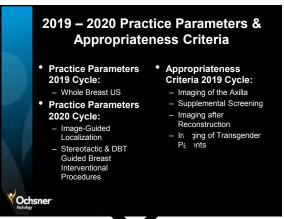


Co. MILL _ Leadership Membership BI-K. TS-Mir Newell, MD Comm. 'r ...ons - Sally Friedewald, MD Economics - Toula Destounis, MD Government Relations - Kelly Biggs, MD Practice Parameters & ACR Panel on Appropriateness Criteria - Linda Moy, MD Screening & Emerging Technology - Peter Eby, MD CSC Liaison - Lauren Golding, MD SBI Liaison - Rita Zuley, MD

















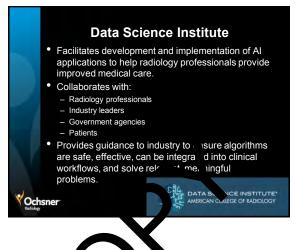





National Mammography Database

QI tool

Chicago International Breast Course The Westin Chicago River North November 1-3, 2019











Research • Neiman Policy Institute - Studies value and role of radiology in evolving health care delivery and payment systems, including: O Quality based approaches to care O Impact of medical imaging on overall health care costs - Provides a foundation for evidence-based imaging policy to improve patient care and bolster efficient, effective use of health care resources. • TMIST (Tomosynthesis Mammographic Imaging Screening Trial) – ongoing, still recruiting sites







